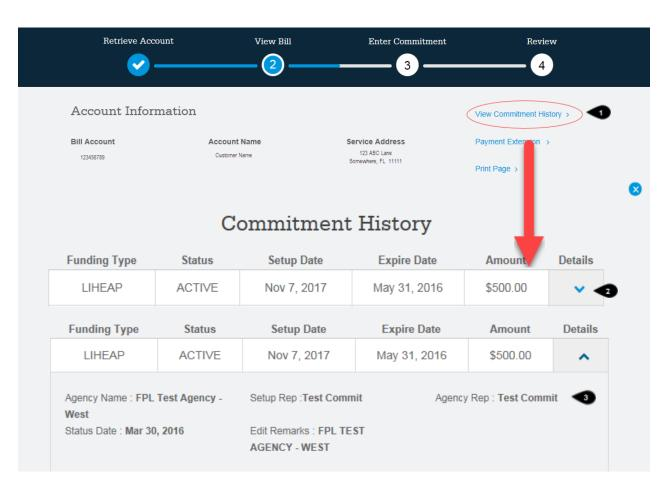


## FPL ASSIST WEB PORTAL – VIEWING ACTIVE COMMITMENTS

Purpose: Use this job aid to view Active Commitments on an account in the FPL Assist Web Portal.



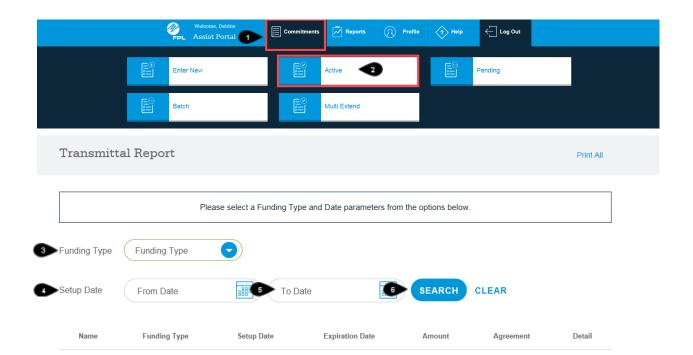
Step	Actions for Viewing Active Commitments on an Account		
1	Click View Commitment History Result: Commitment History window displays		
2	Click down Details arrow		
3	<ul> <li>Review commitment information</li> <li>Click Active commitment link for commitment if commitment needs to be modified</li> </ul>		

**Note:** If Active is not a blue link, the commitment can not be modified



## FPL ASSIST WEB PORTAL – VIEWING ACTIVE COMMITMENTS

Purpose: Use this job aid to view Active Agency Commitments in the FPL Assist Web Portal.

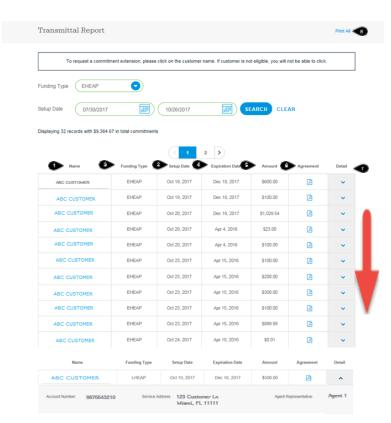


Step	Actions for Viewing Active Agency Commitments		
1	Select Commitments from menu Result: Commitment menu is displayed		
2	Select Active card Result: Transmittal Report is displayed		
3	Click Funding type drop-down arrow to select funding type  Result: Funding types will be displayed		
4	Select Setup From Date from calendar  Note: This is the starting setup date of commitments you want to view		
5	Select Setup to Date from calendar  Note: This is the ending setup date of commitments you want to view		
6	Click Search to execute search  Result: Active commitments for your agency are displayed		



## FPL ASSIST WEB PORTAL – VIEWING ACTIVE COMMITMENTS

Purpose: Use this job aid to view Active Agency Commitments in the FPL Assist Web Portal.



Section	Name	Functions for Viewing Active Agency Commitments	
1	Name	Displays name on the customer's account  Note: Your authorization level may cause the accounts to be displayed in grey and will not be active links.	
2	Funding Type	Displays commitment funding type	
3	Setup Date	Displays date that the commitment was set up	
4	Expiration Date	Displays expiration date of commitment	
5	Amount	Displays commitment amount	
6	Agreement	Select to print Commitment Agreement Letter	
7	Detail	Select to view commitment details Result: Detail section displays	
8	Print All	Select to print all active commitments displayed	